

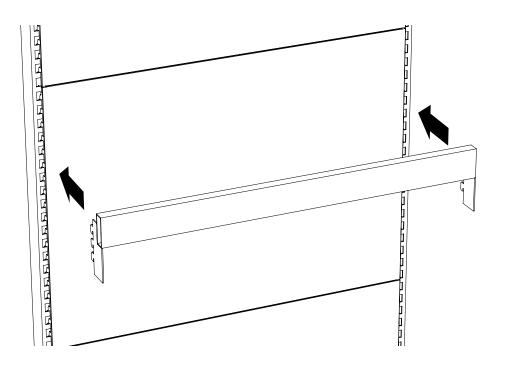


3eBin<sup>™</sup> Scoop bin

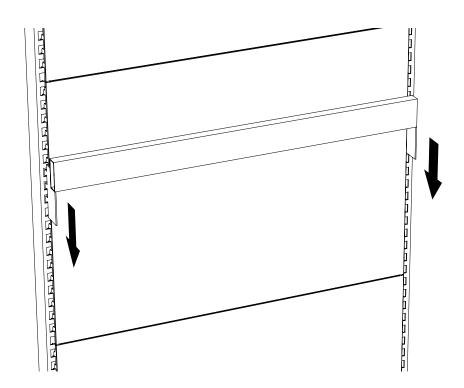
Mounting instruction

# 3eBin<sup>™</sup> - Bracket on crossbar

#### Insert cross bar into uprights



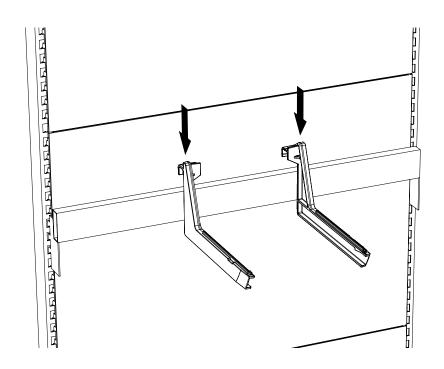
### 2 Ensure that cross bar is securely fixed



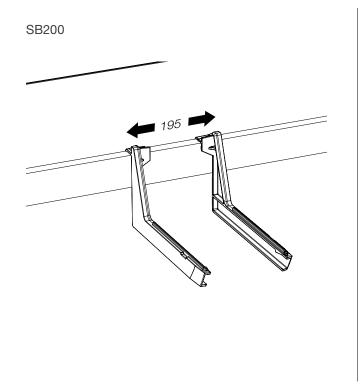
© HL Display 2(5)

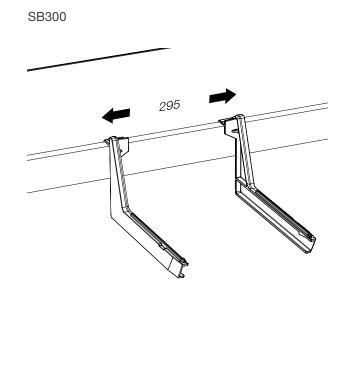
# 3eBin<sup>™</sup> - Bracket on crossbar

#### Attach brackets to cross bar



### 4 Distance in between brackets

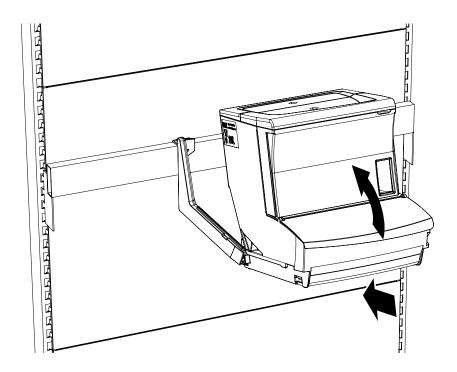




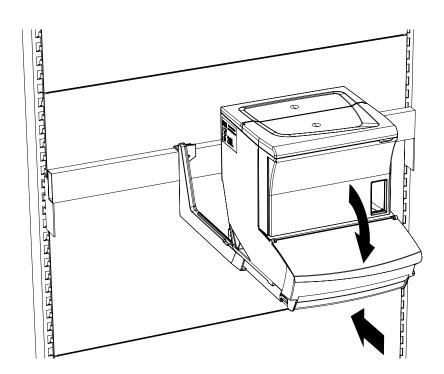
 $\bigcirc$  HL Display 3(5)

# 3eBin<sup>™</sup> - Bracket on crossbar

## Tilt upwards to insert bin into the brackets



### Tilt downwards and push the bin all the way back



© HL Display 4(5)