

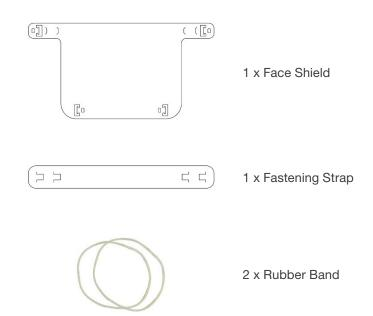
Safety facial shield #1

Mounting instruction

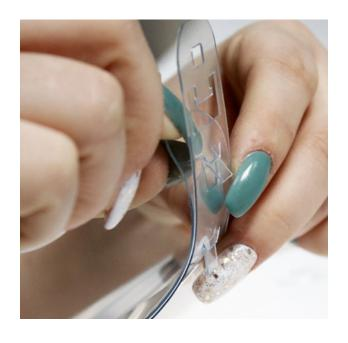


Safety face shield #1 and components





Attach fastening strap to the face visor using hooks and cuts placed on both, top sides of the mask






Pull the rubber band through the hole in the bottom corner of the visor and attach it to the hook. Do the same on the opposite side.





Pull the rubber band throught the top corner of the mask and attach it to the hook. Do the same on the opposite side.







Unsterlilised Product



Single-Use Product



Use at temperature of 5 - 30 °C

HL DISPLAY AB

